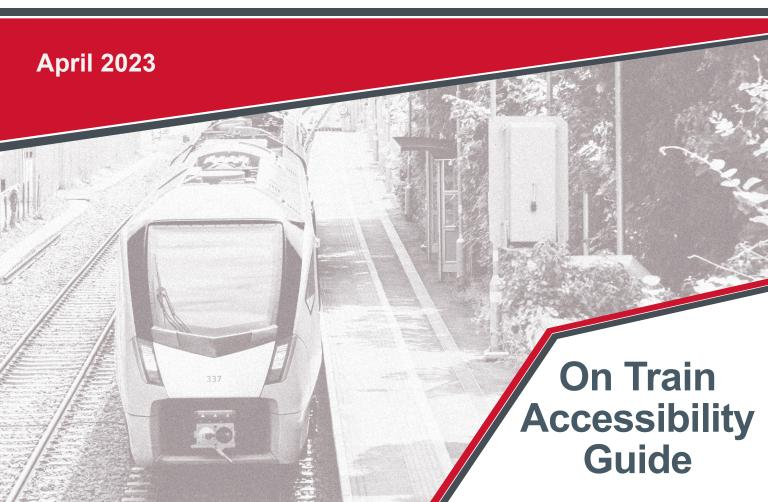
greateranglia



Stadler Class 755 Bi-Mode Features
Stadler Class 755 Bi-Mode Layout4
Stadler Class 755 Bi-Mode Routes5
Stadler Class 745 Features6
Stadler Class 745 Airport Layout
Stadler Class 745 Intercity Layout8
Stadler Class 745 Routes9
Alstom Class 720 Features10
Alstom Class 720 Layout11
Alstom Class 720 Routes12

Facilities

Wheelchair Spaces

Three spaces available in standard class
Maximum dimensions are 700x1200mm and 300kg.

Boarding Ramp

Ramps are available at all stations. Where level boarding is possible, we can still deploy a ramp.

Scooters and Mobility Aids

Can travel in wheelchair spaces if within maximum dimensions. Larger aids must be folded for travel and stored as luggage.

Accessible Toilet

Available by the wheelchair spaces.

Priority Seating

Available throughout the length of the train.

On Board Information

Visual and audio information is provided.

On Board Crew

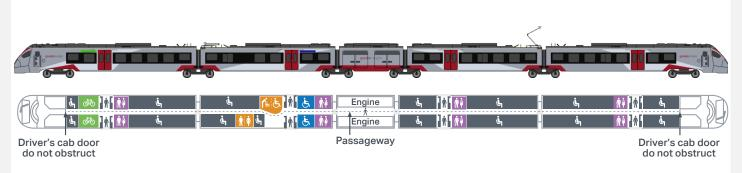
A conductor is available in all services to provide assistance

Other

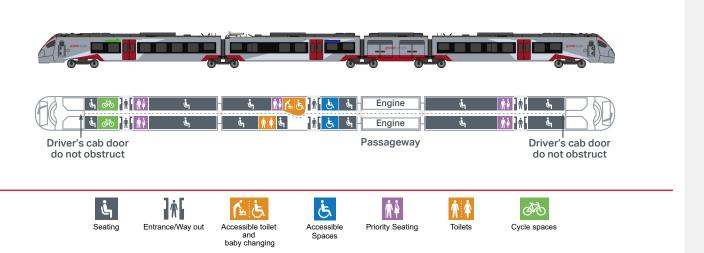
There is free WiFi on the train.



4-Car Configuration



3-Car Configuration



Routes Operated

Norwich - Ely - Cambridge - Stansted

Norwich - Sheringham

Norwich - Lowestoft

Norwich - Great Yarmouth

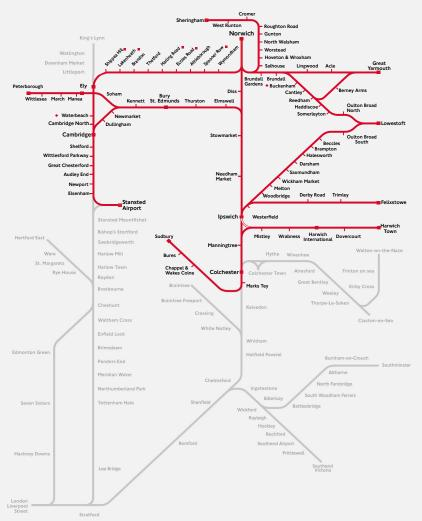
Ipswich - Lowestoft

Ipswich - Felixstowe

Ipswich - Peterborough

Manningtree - Harwich Town

Marks Tey - Sudbury



Facilities

Wheelchair Spaces

Three spaces available in standard class
Maximum dimensions are 700x1200mm and 300kg.

Boarding Ramp

Ramps are available at all stations. Where level boarding is possible, we can still deploy a ramp.

Scooters and Mobility Aids

Can travel in wheelchair spaces if within maximum dimensions. Larger aids must be folded for travel and stored as luggage.

Accessible Toilet

Available by the wheelchair spaces

Priority Seating

Available throughout the length of the train.

On Board Information

Visual and audio information is provided.

On Board Crew

A conductor is available in all services to provide assistance.

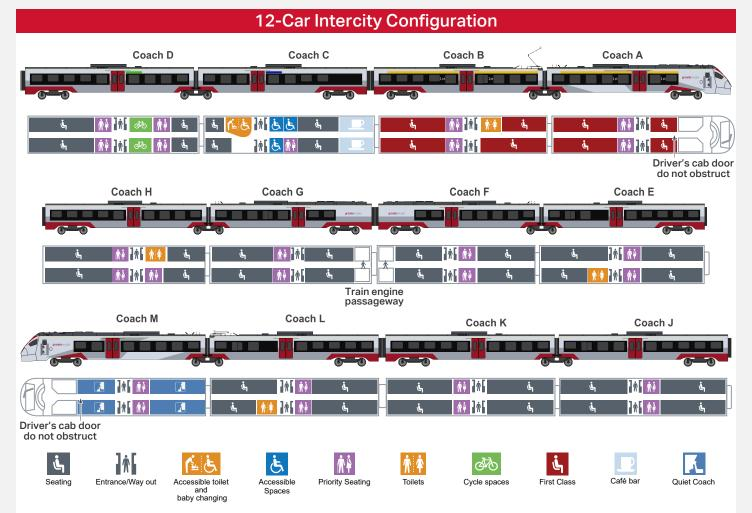
Other

There is free WiFi on the train.

Quiet Coach and Catering only available on services between Norwich and London Liverpool Street.



12-Car Stansted Airport Configuration Coach D Coach B Coach A Coach C 南色 Driver's cab door do not obstruct Coach H Coach G Coach F Coach E Train engine passageway Coach M Coach L Coach K Coach J **₩** Driver's cab door do not obstruct ₫\b Toilets Seating Entrance/Way out Accessible toilet Accessible **Priority Seating** Cycle spaces Spaces baby changing

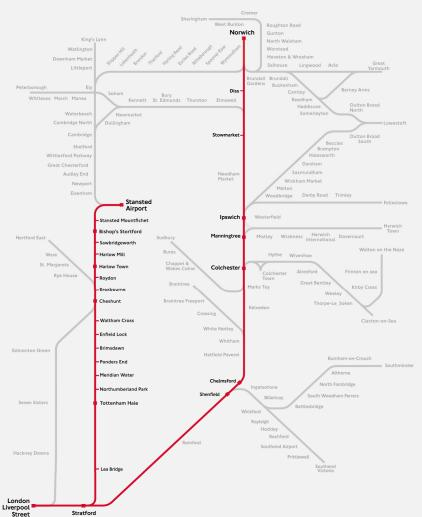




Routes Operated

Norwich - London Liverpool Street

London Liverpool Street - Stansted Airport



Facilities

Wheelchair Spaces

Three spaces available in standard class
Maximum dimensions are 700x1200mm and 300kg.

Boarding Ramp

Ramps are available at all stations

Scooters and Mobility Aids

Can travel in wheelchair spaces if within maximum dimensions. Larger aids must be folded for travel and stored as luggage.

Accessible Toilet

Available by the wheelchair spaces.

Priority Seating

Available throughout the length of the train.

On Board Information

Visual and audio information is provided.

On Board Crew

Driver Only Operation (DOO). Assistance is provided by Station staff or our Mobile team where available.


Other

There is free WiFi on the train.



5-Car Configuration























Toilets

Cycle spaces



Routes Operated

London - Cambridge - Hertford East

Colchester - Walton on Naze

Colchester - Walton on Naze

Witham - Braintree

Manningtree - Harwich

London Liverpool Street – Southend Victoria

Wickford - Southminster

London Liverpool Street - Ipswich

Stratford - Meridian Water

Stratford - Bishops Stortford

